# Workswell Infrared Camera

### **Second Generation**



- 640 px or 336 px IR detectors
- USB3 and GIGE camera interface
- Interchangeable and focusable lenses

**Datasheet** 

Release date: 6<sup>th</sup> of June, 2018

**Revision Number: 2.8** 









### **Workswell Infrared Cameras**

#### Introduction

Workswell Infrared Cameras ("WIC") are designed and manufactured for easy and user-friendly integration for all machine vision applications as well as R&D projects. All Workswell Infrared Cameras use the newest Long Wave Infrared Detector Technology. Customers can choose from three types of detector resolution: 640 x 512 and 336 x 256 pixel format.

WIC are powered directly from USB3 or Ethernet cable instead of external supply adapter. Internal electronics is protected by metal enclosure. Very low power consumption decreases needs for special cooling and large camera dimensions. WIC are fully compatible with USB3 and Gigabit Ethernet protocol.

Workswell CorePlayer software automatically detects a camera, configures an address and ensures a camera connection. All WIC use 14 RAW data format or calculated temperature values. Image can be shown in different color palletes with interactive side bar and measurement tools. Users can manage camera parameters such as Gain, NUC, Factory Reset, etc. There is also tutorial application, Linux and Windows dll libraries and C# application code available. CorePlayer Application Workswell CorePlayer is included for free of charge in every WIC package.

#### **Key Features**

- USB3 or 1Gb/s Ethernet interface
- LWIR 640 px and 336 px detector
- Different types of SDKs and Plugins
- Powerful analyzing software
- Hybrid metal industry enclosure
- 4-side tripod and metric threads
- IP65 plugin back cover
- Temperature range up to 550°C
- Different types of palletes
- Fast 30 Hz camera versions











### **Workswell Infrared Camera Specification**

Thermal and optical data				
Resolution	640 x 512 pixels and 336 x 256 pixels			
Framerate	60Hz/30 Hz (or 9 Hz available on request for non-ITAR delivery)			
Temperature ranges	-25°C to +150°C -40°C °C to +550°C (optional up to 1 500°C with special filter)			
Accuracy	±2% or ±2°C			
Temperature sensitivity	≤0.03°C (30mK) @ 30°C			
Spectral Range	7.5 – 13.5 μm			
Dynamic range	14bit radiometric temperature data, 14bit RAW data			
Calibration	Yes, calibrated both temperature ranges			
Detector Type	Uncooled VOx microbolometer			
Lenses	Interchangeable and focusable, various field of view			
Available Lenses	6.8mm, 9mm, 13mm, 19mm (See IFOV and FOV details in the table on page 6)			
Focus	Manual continuous (Min. focus distance depends on lens)			
Communication and Power Supply Interface				
Ethernet version	Gigabit Ethernet, RJ-45 connector			
USB3 version	USB3, Thumbscrews lock micro USB connector			
Analog video output	PAL/NTSC video format (only for USB3 version)			
Input Supply Voltage	5 V DC for USB3, Power over Ethernet 48V type			
Power Dissipation	< 1.3 W (max. 3 W during NUC calibration time)			
Mechanical data				
Dimensions for USB3 version	97 x 65 x 63 mm for IP40 for WFOV, 186 x 65 x 63 mm for IP65 for WFOV,			
Dimensions for GIGE version	106 x 65 x 63 mm for IP40 for WFOV, 179 x 65 x 63 mm for IP65 for WFOV,			
Weight	360 g for GIGE WFOV model (without back IP65 cover)			
Mounting and tripod	4 x 1/4-20 UNC thread and 10 x M4			
Internal Protection	IP 65 with plugin back cover (IP 40 without)			







### **Workswell Infrared Camera Specification**

Operating Environment				
Operating temperature	-15°C to +50°C			
Storage temperature	-30°C to +60°C			
Humidity	5% to 95% non-condensing			
Content of delivery	Workswell infrared camera, calibration certificate, software CorePlayer, cables, PoE (GigE version), download card, hard transport case			
Thermal Camera Settings				
Source of image	As a source of image can be used <b>full image</b> (full sensor size) or only a part of the image specified by a rectangle <b>ROI</b> tool			
Framerate	According to the camera you can change frame-rate from 1Hz to 30Hz			
Calibration	Using <b>Calibration</b> button you can activate <b>NUC</b> (non-uniformity compensation) to reach the best image quality and camera signal stabilization			
Play/Pause	Using Play/Pause icon you can start and pause real time image streaming			
Start recording/Snapshot	During radiometric thermal video acquisition (using <b>Start capture</b> button) you can save <b>snapshots</b> (Radiometric JPG) at the same time			
AVI Record	User can save live video streaming directly as <b>AVI format</b> . It is possible to change framerate and bitrate and display into the video <b>Palette bar</b> , <b>Bottom bar</b> and <b>ROI</b>			
Thermal Image Settings				
Palette	User can choose from <b>14 palettes</b> – BlackRed, BlueRed, BWRGB, Fire, FLIR Iron, Gradient, Gray, Iron1, Natural, Rainbow, Sepia, Steps, Temperature, WBRGB			
Interpolation	To obtain a smooth image without pixelization, user can interpolate the image			
Units	Temperature can be displayed and calculated in °C or °F			
Acquisition Parameters	Emissivity (continuously in range 0.01 – 1.0 with step 0,01) and Reflected temperature			
Advanced Parameters	In CorePlayer can be set/changed other parameters as <b>Atmospheric temperature</b> , <b>Humidity</b> , <b>Distance</b> and <b>Transmission of external optics</b>			
Temperature Range	Interactive temperature range can be used in <b>manual</b> or <b>automatic</b> mode. Using it you can change the color distribution of temperatures to e.g. highlight details.			
Isothermal Mode	User can set <b>Isothermal mode</b> of the image. CorePlayer offers four types of isotherms: <b>Below, Above, Between</b> and <b>Below and Above</b> .			
Report generation				
Report Contents	There are automatically shown <b>thermal images</b> and <b>time graphs</b> and parameters of the image: <b>emissivity, reflected temperature, atmospheric temperature, humidity, distance</b> and <b>transmission of external optics</b>			
Additional Information	User can insert into a report: protocol name, date and time of measurement, company logo, user/company name and additional information about measured area			







### **Workswell Infrared Camera Specification**

Measurement features				
ROI analysis	User can insert into the image variety of measurement tools/ROI: <b>Point, Line, Polyline</b> and <b>Rectangle</b> . User can insert more ROIs into one image, change its color, replace it or delete ROIs that a user can see in the top-right subwindow			
Zoom	User can <b>zoom</b> real-time streamed data, the acquired image or sequence – continuously, each mouse scroll zooms 0,5x			
Measured Values	In each ROI can be measured and visualized <b>Min, Max, and Average</b> temperature. User can save temperature values from the ROI as <b>CSV file</b>			
Graphs				
Thermal Scanner	Temperature values for Line ROI could be visualized in <b>Thermal Scanner</b> . User can select number of lines and temperature range (manual or automatic)			
Thermal Profile	All measured data can be displayed in real time <b>Thermal Profile</b> (for Line ROI). User can adjust range of <b>graph axis</b> and see the measurement <b>Target Cross</b> for fast and easy visualization of measured graph values			
Time Graph	Temperature values from all ROI tools (for real time visualization or captured sequence measurement) can be showed into the <b>Time Graph</b> . User can adjust range of <b>graph axis</b> and see the measurement <b>Target Cross</b> for fast and easy visualization of graph values. For saved sequence can be set upper and lower <b>limit</b> for the temperatures in each ROI and x-axis in <b>relative or real time</b>			
Radiometric Sequence				
Playback	Radiometric video can be played <b>Backwards</b> , <b>Forwards</b> , show <b>Next frame or Previous frame</b> or play the sequence continuously in the <b>loop</b>			
Processing	User can <b>cut</b> the video and save it into new file as radiometric sequence.			
Additional functions				
Export	User can export images into different file formats - save *.seq file as Radiometric JPEG, PNG or CSV file. Radiometric sequence can be exported to AVI file			
Presentation Mode	For presentation purposes the live stream or acquired image can be displayed in <b>full screen mode</b> with image related controls.			
User Interface	Intuitive and well-arranged <b>user interface</b> . User can change layout of sub-windows or restore layout to defaults			
Image Information	The information about saved image in sub-window: filename, camera type, captured date, resolution, emissivity and reflected temperature			
Camera Information	CorePlayer shows information about connected camera: IP and MAC address, Camera manufacturer, Camera model, Name, Serial number and Resolution			
GPS Support	CorePlayer supports integration of <b>GPS data</b> from standard GPS receiver and display the position in Google Maps			







### **General information and conditions**

Resolution 640 x 512 pixels	Field of view	Spatial resolution IFOV	Min focus distance
Focal length 9 mm	FOV 69° x 56°	1.889 mrad from 1 meter	7 cm
Focal length 13 mm	FOV 45° x 37°	1.308 mrad from 1 meter	15 cm
Focal length 19 mm	FOV 32° x 26°	0.895 mrad from 1 meter	20 cm
Resolution 336 x 256 pixels	Field of view	Spatial resolution	Min focus distance
Focal length 6.8 mm	FOV 45.6° x 35.5°	2.5 mrad from 1 meter	5 cm
Focal length 9 mm	FOV 35° x 27°	1.889 mrad from 1 meter	7 cm
Focal length 13 mm	FOV 25° x 19°	1.308 mrad from 1 meter	15 cm
Focal length 19 mm	FOV 17° x 13°	0.895 mrad from 1 meter	20 cm

#### Repairs & return merchandise authorization (RMA)

An RMA number is required for Workswell to process returned products, whether the product is under warranty or out of warranty. International returns must be coordinated in advance of shipment in order to adhere to import requirements. Please get information on service@workswell.eu.

#### Calibration including general maintenance

General maintenance is done in conjunction with calibration, to verify and update camera status before calibration. Shipping cost is not included in the price.

#### Placing an order

All orders must be placed on orders@workswell.eu together with ordering sheet. The ordering sheet must contain all necessary information about Distributor (customer), shipment address and ordered equipment together with ordering codes. Without this information shall not be the order accepted.

#### **EXPORT STATEMENT**

These commodities are for commercial end use only. They may not be used in the design, development, production, or use of nuclear, chemical or use of nuclear, chemical or biological weapons or missiles and not be sold transferred or exported to Belarus, Burma (Myanmar), Ivory Coast (Côte d'Ivoire), Libya, Zimbabwe, Cuba, Iran, North Korea, Sudan, Russia and Syria.





#### **Sales Department**

Adam Svestka, Msc., MBA

Mobile: +420 725 955 464

E-mail: adam.svestka@workswell.cz

### **Headquarters**

Libocka 653/51b

161 00, Prague 6

Czech Republic

#### **Branches**

Meziricska 100

756 61, Roznov p. R.

Czech Republic

Univerzitni 1

010 08, Zilina

Slovakia

### **Company contact details**

Mobile: +420 725 877 063

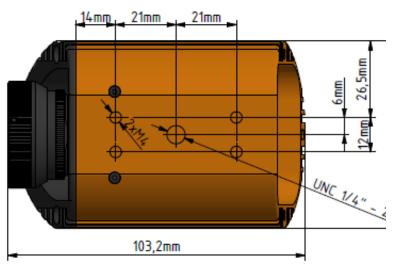
E-mail: info@workswell.eu

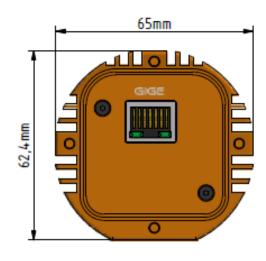
Web: www.workswell.eu

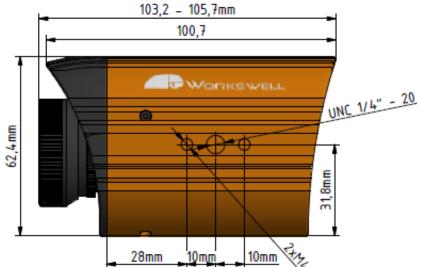


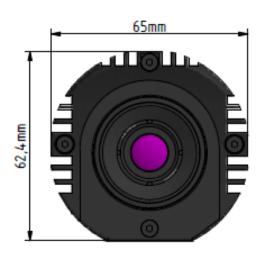



## Mechanical drawings – GIGE WFOV







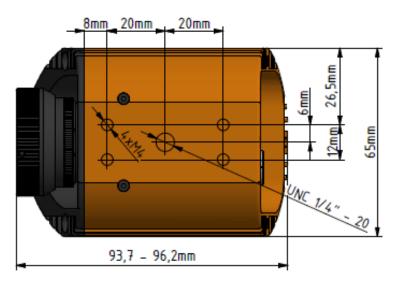


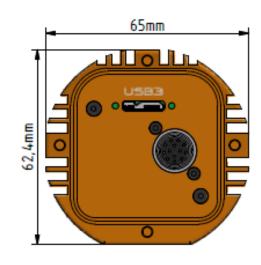


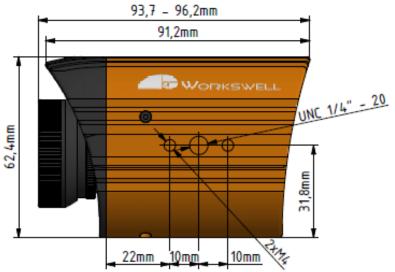


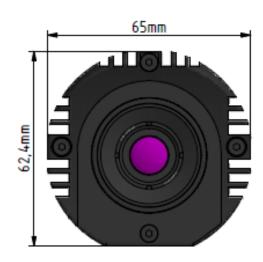


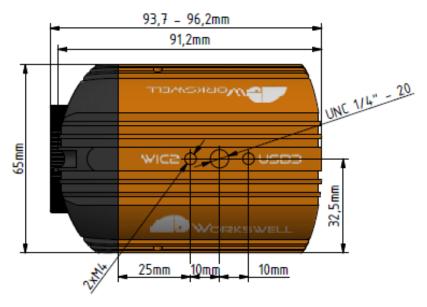
### Mechanical drawings – USB3 WFOV







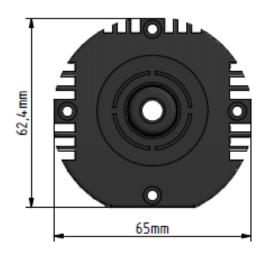





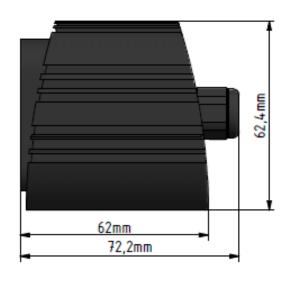


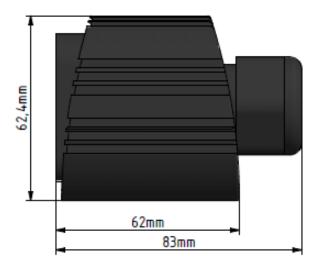


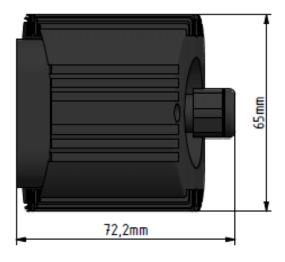
### **Mechanical drawings – Back Cover IP65**

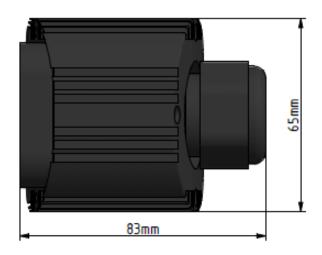








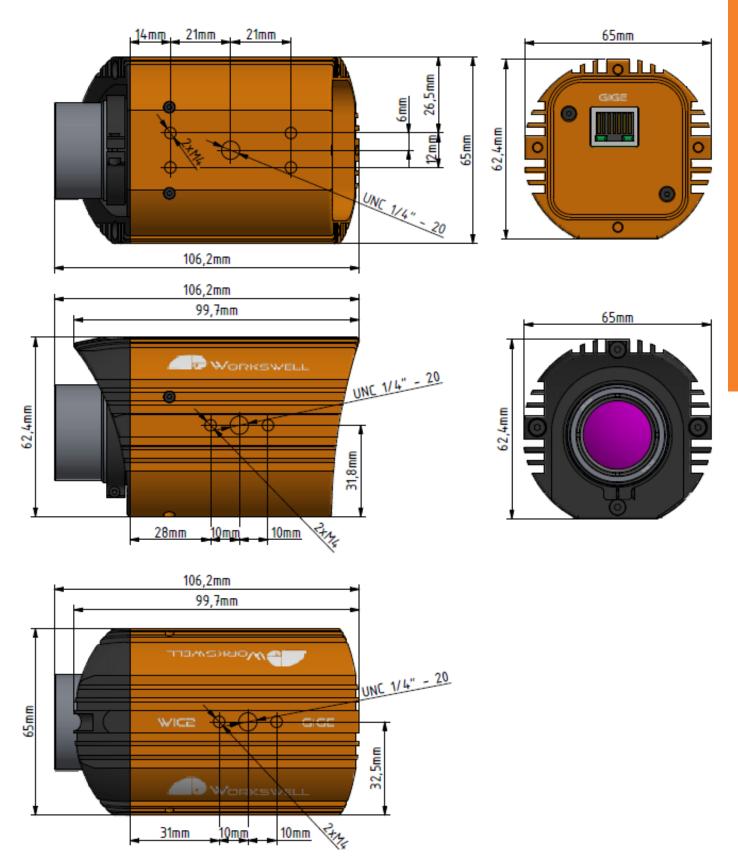








## Mechanical drawings – GIGE 25mm NFOV







### Mechanical drawings – USB3 25mm NFOV

